

2022-2023 Autumn OTE James Riely CSC-300-410 DATA STRUCTURES I

Project Title: 2022-2023 Autumn OTE Course Evaluation

Enrollment: 9

Responses Received: 1 Rate of Response: 11%

Creation Date: Friday, December 2, 2022

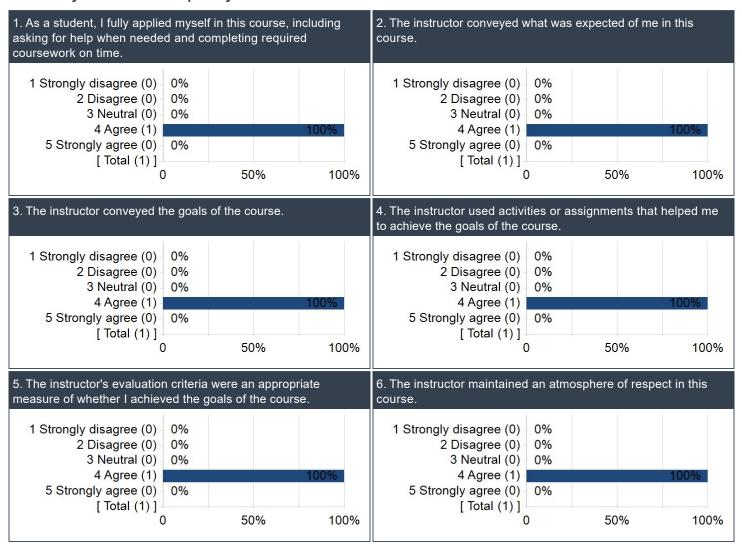


University Questions

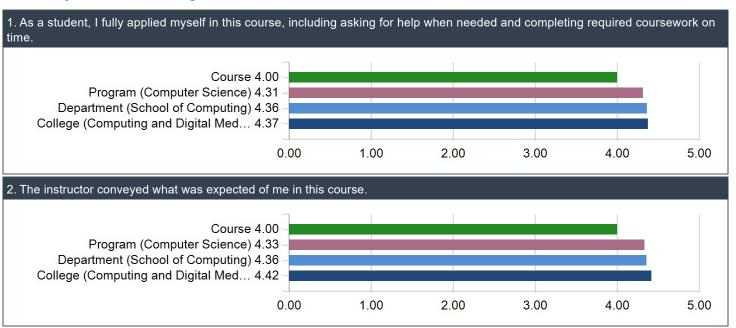
University Questions Table

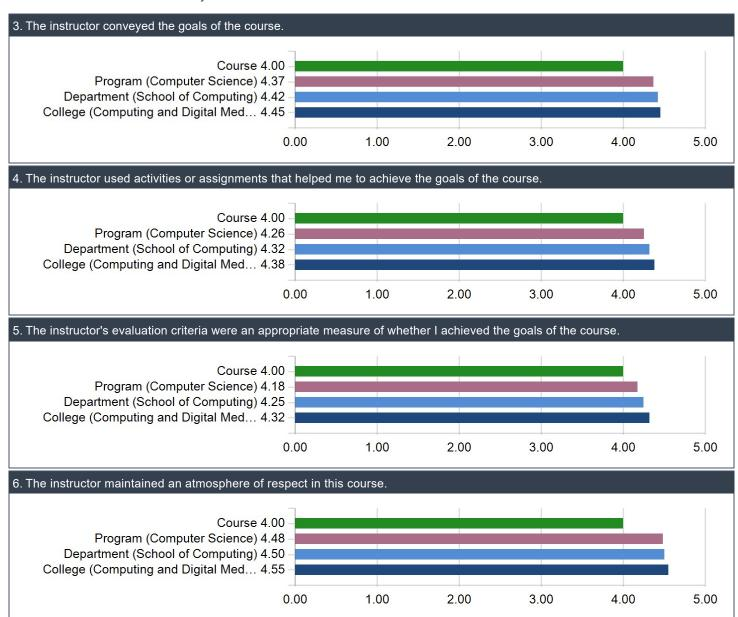
Question	Course			Department (School of Computing)			College (Computing and Digital Media)		
	Mean	Standard Deviation	Median	Mean	Standard Deviation	Median	Mean	Standard Deviation	Median
As a student, I fully applied myself in this course, including asking for help when needed and completing required coursework on time.	4.00	0.00	4.00	4.36	0.86	5.00	4.37	0.82	5.00
The instructor conveyed what was expected of me in this course.	4.00	0.00	4.00	4.36	0.86	5.00	4.42	0.82	5.00
The instructor conveyed the goals of the course.	4.00	0.00	4.00	4.42	0.81	5.00	4.45	0.80	5.00
The instructor used activities or assignments that helped me to achieve the goals of the course.	4.00	0.00	4.00	4.32	0.92	5.00	4.38	0.88	5.00
The instructor's evaluation criteria were an appropriate measure of whether I achieved the goals of the course.	4.00	0.00	4.00	4.25	0.95	4.00	4.32	0.91	5.00
The instructor maintained an atmosphere of respect in this course.	4.00	0.00	4.00	4.50	0.80	5.00	4.55	0.78	5.00

University Questions Frequency



University Questions Histograms





College Questions

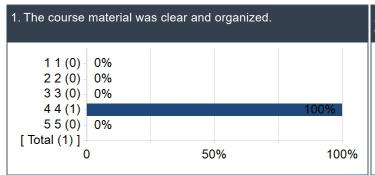
Course Questions Table

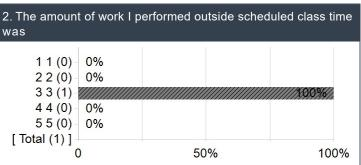
Question	Course			Department (School of Computing)			College (Computing and Digital Media)		
	Mean	Standard Deviation	Median	Mean	Standard Deviation	Median	Mean	Standard Deviation	Median
The course material was clear and organized.	4.00	0.00	4.00	4.15	1.04	4.00	4.23	1.00	5.00
The amount of work I performed outside scheduled class time was	3.00	0.00	3.00	3.32	0.73	3.00	3.20	0.63	3.00
Compared to other courses I took at DePaul, I found this course to be	3.00	0.00	3.00	3.47	0.91	3.00	3.18	0.92	3.00

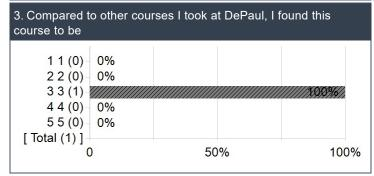
Instructor Questions Table

Question	Course			Department (School of Computing)			College (Computing and Digital Media)		
	Mean	Standard Deviation	Median	Mean	Standard Deviation	Median	Mean	Standard Deviation	Median
Homework and exams were graded in reasonable time.	4.00	0.00	4.00	4.13	0.98	4.00	4.13	0.96	4.00
The instructor was able to effectively present and explain the course content.	4.00	0.00	4.00	4.24	0.95	4.00	4.34	0.89	5.00
The instructor encouraged participation from the students.	5.00	0.00	5.00	4.29	0.89	5.00	4.37	0.84	5.00
The instructor was responsive in answering questions outside the scheduled class time.	3.00	0.00	3.00	4.32	0.90	5.00	4.34	0.88	5.00

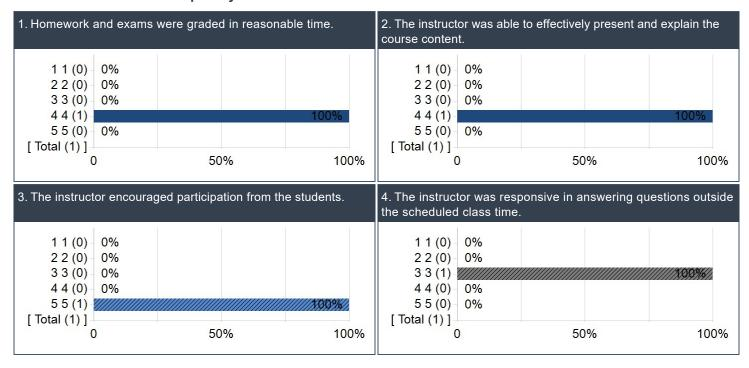
Course Questions Frequency

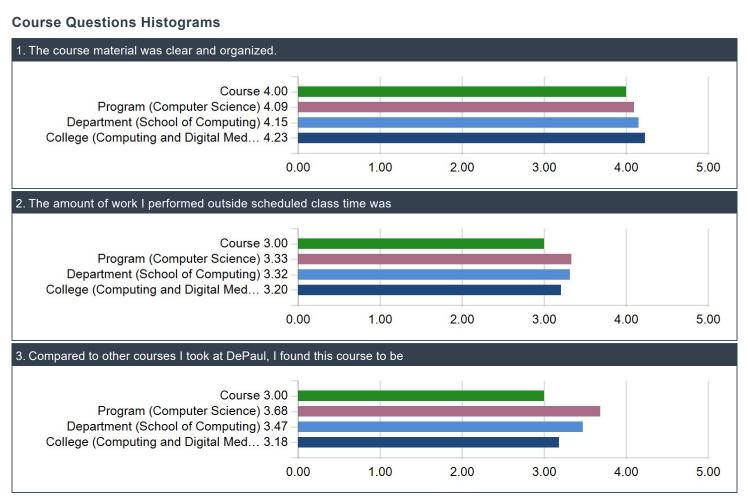




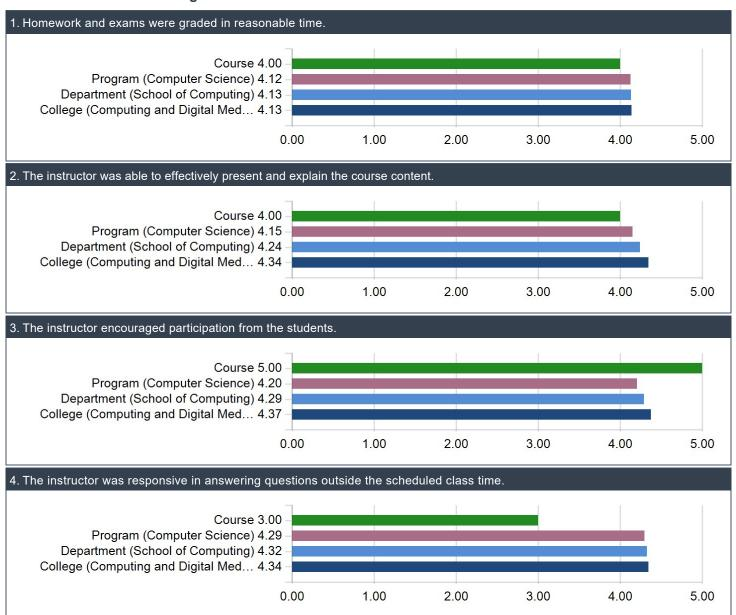


Instructor Questions Frequency





Instructor Questions Histograms



Open Ended Feedback by Student